



ICE0500 - Cube Ice Maker



ICE0500 on B55

Features

- Produces up to 600 lbs (273 kg) of ice per day.
- Harvest Assist provides consistent ice production for the life of the ice maker while reducing energy consumption and increasing capacity.
- Pure Ice® exclusively by Ice-O-Matic. Built-in antimicrobial protection for the life of the ice maker inhibits bacteria growth on ice maker surfaces. Ice-O-Matic's optional water filtration system provides protection against unpleasant tastes, odors and scale formation.
- Durable, electroless nickel plating on all evaporator plates ensures reliability.
- Longest warranty in the industry. Purchase an Ice-O-Matic water filter with your cube ice maker, replace the filter every six months, and the evaporator warranty is extended to 7 years parts and labor (available in the U.S. and Canada only).
- Constructed from corrosion-resistant stainless steel and fingerprint-proof plastic.
- Space saving 20" (508 mm) tall design.
- Free Optional top air discharge available for maximum ice production in a small space.

Options & Accessories

| Water Filters | | | | | | |
|---------------|--------|----------|---------------|--|--|--|
| Ice Machine | | Inline | | | | |
| Model | System | System | | | | |
| ICE0500 | IFQ1 | IOMQ (1) | IFI4C / IFI8C | | | |

Ice Maker Warranty

Every Ice-O-Matic ice maker is backed by a warranty that provides both parts and labor coverage.

- Three years **Parts** and **Labor**.
- Five years **Parts** coverage on the evaporator and compressor.
- Seven years **Parts** and **Labor** on the evaporator when you purchase an Ice-O-Matic water filter with your cube ice maker and replace the filter every six months (available in the U.S. and Canada only).

Ice Form



| Full Cube | | | | | | |
|--------------------------|------------------|--|--|--|--|--|
| W x D x H (in) | % x % x % | | | | | |
| W x D x H (mm) | 22 x 22 x 22 | | | | | |
| Half Cube | | | | | | |
| Half C | ube | | | | | |
| Half C W x D x H (in) | ube % x % x % | | | | | |

Bin Chart

Kits for Combining Wider Bins with Smaller Models

| | Ice Storage Bins | | | | | | | | |
|------|--------------------------------|---|--|---|--|---|---|---|---|
| | Model No. Capacity Width | B25 255 lbs (116 kg) 30 in (762 mm). | B40 365 lbs (165 kg) 30 in (762 mm) | B42 374 lbs (170 kg) 22in (559 mm) | B55 556 lbs (252 kg) 30 in (762 mm) | B100 927 lbs (420 kg) 48 in (1219 mm) | B120 1193 lbs (541 kg) 48 in (1219 mm) | B150 1499 lbs (679 kg) 60 in (1524 mm) | B170 1866 lbs (846 kg) 60 in (1524 mm) |
| Kits | ICE0500 | Kit not required | Kit not required | N/A | Kit not required | KBT 5 | Filler Kit Required | Filler Kit Required | Filler Kit Required |

^{*} See Ice-O-Matic Price List for Adapter Kits to combine ice makers with most available ice/beverage dispensers.













11100 E. 45th Avenue Denver, CO 80239 Phone: 303. 371.3737 Fax: 303. 371.6296 www.iceomatic.com Rev: Part: A-05/08 1006B

Enodis

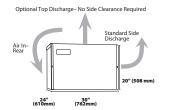


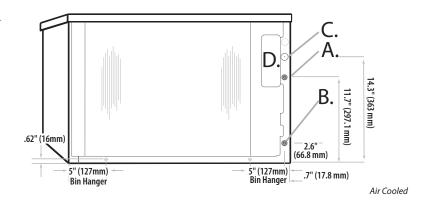
Cice-O-Matic

Air Cooled

Please note: air-cooled units require 6. (152 mm) clearance for air intake and exhaust.

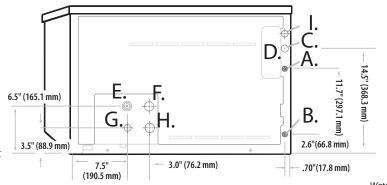
- A. Ice maker potable water in, 3/8" FPT.
- **B.** Ice maker water out, ¾" FPT.
- **C.** Hole for electrical connections, 7/8".
- **D.** Electrical connection junction box.





Water Cooled/Remote

- A. Ice maker potable water in, 3/8" FPT.
- **B.** Ice maker water out, ¾" FPT.
- **C.** Hole for electrical connections, 7/8".
- **D.** Electrical connection junction box.
- **E.** Condenser water in, 3/8" FPT.
- **F.** Condenser water out, ½" FPT.
- **G.** Liquid line, 3/8" male quick connect coupling for precharged line set (remote only).
- H. Discharge line, 1/2" male quick connect coupling for precharged line set (remote only).
- I. Hole for remote electrical connections, 7/8" (remote only).



Water Cooled

Operating Requirements

| | Minimum | Maximum |
|-------------------------|-------------------|-------------------|
| Ambient Temp. Range Air | 50°F (10°C) | 100°F (38°C) |
| Water Temp. | 40°F (4.4°C) | 100°F (38°C) |
| Water Pressure | 20 PSIG (1.4 BAR) | 60 PSIG (4.1 BAR) |

Dimensions

| All Models | | | | | |
|--------------------|-----------------|--|--|--|--|
| W x D x H (inches) | 30 x 24 x 20 | | | | |
| W x D x H (mm) | 762 x 610 x 508 | | | | |

Specifications

| | Cond. Unit | Ice Production per 24hrs | | Water Usage gallons per 100 lbs of Ice 90°F air/70°F water | | kWH Used per 100 lbs | | | | |
|--------------|---------------|-------------------------------------|-------------------------------------|---|-----------|-------------------------------------|-----------------------------------|---|--------------|-----------------------------|
| Model Number | | 70°F air/ 50°F water Ibs (kg) | 90°F air/ 70°F water Ibs (kg) | Potable | Condenser | of ice @ 90°F air/ 70°F water | Voltage Characteristics | Min. Circuit Ampacity | Fuse Size | Approx. BTUs per hour |
| ICE0500A | Air | 600 (273) | 458 (208) | 24.0 | - | 6.2 | 115/60/1 | 19.1 | 20 | 9,835 |
| ICE0500T | Air, Top Dis. | 586 (266) | 452 (205) | 25.8 | - | 6.3 | 115/60/1 | 19.1 | 20 | 9,790 |
| ICE0500R | Remote* | 567 (258) | 455 (207) | 28.2 | - | 6.8 | 115/60/1 | 14.9 | 20 | 10,278 |
| ICE0500W | Water | 596 (271) | 513 (233) | 24.2 | 120 | 4.9 | 115/60/1 | 14.3 | 20 | 9,777 |

*Requires VRC 1001 Remote Condenser and precharged line set.

NOTES:

Number of Wires:

11100 E. 45th Avenue

Denver, CO 80239

Approx. Shipping Weight lbs (kg): Refrigerant Type:

3 (including ground)
ICE0500A 170 (77) • ICE0500T 170 (77) • ICE0500R 170 (77) • ICE0500W 170 (77)

Phone: 303.371.3737 Fax: 303.371.6296 www.iceomatic.com

Rev: Part: A-05/08

Enodis